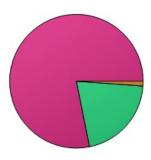
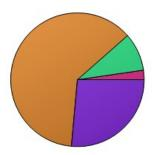
May 19, 2020 4:59 PI

## Campus



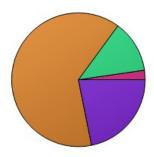
	Count	Percentage
Elementary School	0	0%
Intermediate School	1	1.15%
Junior High School	18	20.69%
High School	68	78.16%
Total	87	100%

Questions: 1. I feel safe at school.



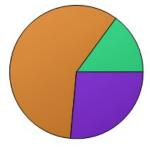
	Count	Percentage
Strongly Agree	23	26.44%
Agree	54	62.07%
Disagree	8	9.2%
Strongly Disagree	2	2.3%
Total	87	100%

Questions: 2. I feel there are opportunities at my campus to be involved.



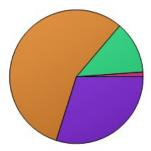
		Count	Percentage
	Strongly Agree	19	21.84%
	Agree	55	63.22%
	Disagree	11	12.64%
	Strongly Disagree	2	2.3%
Total		87	100%

Questions: 3. I am aware of the resources available that allows me to make a positive contribution to my learning outcomes.



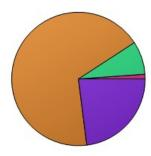
	Count	Percentage
Strongly Agree	23	26.44%
Agree	51	58.62%
Disagree	13	14.94%
Strongly Disagree	0	0%
Total	87	100%

Questions: 4. I am are treated fairly, have high expectations, and clear rules are set.



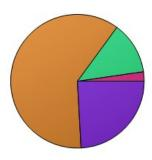
	Count	Percentage
Strongly Agree	26	29.89%
Agree	49	56.32%
Disagree	11	12.64%
Strongly Disagree	1	1.15%
Total	87	100%

Questions: 5. I feel that my school offers a well maintained and welcoming learning environment?



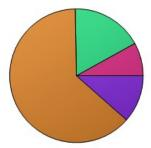
	Count	Percentage
Strongly Agree	20	22.99%
Agree	59	67.82%
Disagree	7	8.05%
Strongly Disagree	1	1.15%
Total	87	100%

Questions: 6. At my school, I have a sense of belonging and unity.



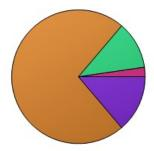
	Count	Percentage
Strongly Agree	21	24.14%
Agree	53	60.92%
Disagree	11	12.64%
Strongly Disagree	2	2.3%
Total	87	100%

Questions: 7. At my school, students interact respectfully with peers and adults.



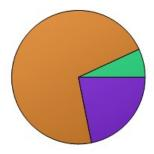
	Count	Percentage
Strongly Agree	10	11.49%
Agree	55	63.22%
Disagree	15	17.24%
Strongly Disagree	7	8.05%
Total	87	100%

Questions: 8. I feel that I am being prepared for post—secondary and workforce readiness.



	Count	Percentage
Strongly Agree	12	13.79%
Agree	63	72.41%
Disagree	10	11.49%
Strongly Disagree	2	2.3%
Total	87	100%

Questions: 9. I feel that I am provided on grade level rigorous instruction



	Count	Percentage
Strongly Agree	19	21.84%
Agree	62	71.26%
Disagree	6	6.9%
Strongly Disagree	0	0%
Total	87	100%