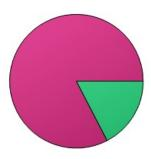
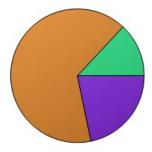
May 19, 2020 4:56 PI

Campus



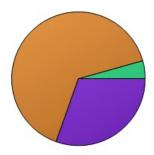
	Count	Percentage
Elementary School	0	0%
Intermediate School	0	0%
Junior High School	4	17.39%
High School	19	82.61%
Total	23	100%

Questions: 1. I feel that my student(s) is safe at school.



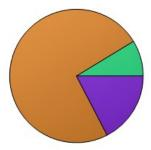
	Count	Percentage
Strongly Agree	5	21.74%
Agree	15	65.22%
Disagree	3	13.04%
Strongly Disagree	0	0%
Total	23	100%

Questions: 2. I feel there are opportunities to be involved in my child's education.



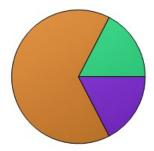
	Count	Percentage
Strongly Agree	7	30.43%
Agree	15	65.22%
Disagree	1	4.35%
Strongly Disagree	0	0%
Total	23	100%

Questions: 3. I am aware of the resources available that allows me to make a positive contribution to student outcomes.



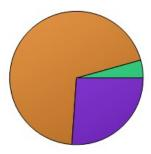
_	Count	Percentage
Strongly Agree	4	17.39%
Agree	17	73.91%
Disagree	2	8.7%
Strongly Disagree	0	0%
Total	23	100%

Questions: 4. My student(s) are treated fairly, have high expectations, and clear rules are set.



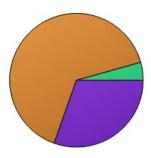
	Count	Percentage
Strongly Agree	4	17.39%
Agree	15	65.22%
Disagree	4	17.39%
Strongly Disagree	0	0%
Total	23	100%

Questions: 5. I feel that my student(s) school offers a well maintained and welcoming learning environment.



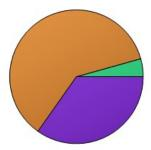
	Count	Percentage
Strongly Agree	6	26.09%
Agree	16	69.57%
Disagree	1	4.35%
Strongly Disagree	0	0%
Total	23	100%

Questions: 6. In my student(s) school, I have a sense of belonging and unity.



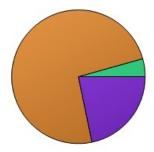
	Count	Percentage
Strongly Agree	7	30.43%
Agree	15	65.22%
Disagree	1	4.35%
Strongly Disagree	0	0%
Total	23	100%

Questions: 7. In student(s) school, students interact respectfully with peers and adults.



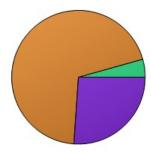
	Count	Percentage
Strongly Agree	8	34.78%
Agree	14	60.87%
Disagree	1	4.35%
Strongly Disagree	0	0%
Total	23	100%

Questions: 8. I feel that my student(s) are being prepared for post—secondary and workforce readiness.



	Count	Percentage
Strongly Agree	5	21.74%
Agree	17	73.91%
Disagree	1	4.35%
Strongly Disagree	0	0%
Total	23	100%

Questions: 9. My student(s) are provided on grade level rigorous instruction.



		Count	Percentage
	Strongly Agree	6	26.09%
	Agree	16	69.57%
	Disagree	1	4.35%
	Strongly Disagree	0	0%
Total		23	100%